



MISSISSIPPI DEPARTMENT of EMPLOYMENT SECURITY

OFFICE OF THE GOVERNOR

On behalf of the Mississippi Department of Employment Security (MDES), it is a pleasure to submit the MDES Annual Report for Fiscal Year 2022.

This report highlights the programs and services that the agency provided to all Mississippians who needed a job, wished to advance their careers, and employers who wanted to hire qualified candidates.

Our mission of "Helping Mississippians Get Jobs" is a driving force in our commitment to serving the people of Mississippi. We received over 238,000 job orders and serviced over 350,000 job openings. The Governor's Job Fair Network held 31 job fairs across the state, assisting over 600 employers and organizations. An additional 750 job fairs were held at WIN Job Centers, connecting employers to qualified job seekers.

Our WIOA Hub continues to ensure that every Mississippian is connected to all services that they need to find a job. Last year, over 241,000 individuals were served by WIOA partners. We saw a 31% increase in the number of apprenticeships in Mississippi. Our Rapid Response team helped over 800 employees that were affected by layoffs or closures.

Our state's unemployment rate remains low. Our team is committed to serving those with claims, as well as verifying claim eligibility and recovering overpayments.

All the programs and services delivered within our WIN Job Centers, through our WIOA partnerships, and through our advanced technology systems are designed to provide Mississippi employers with the tools necessary to find and hire skilled workers or to prepare individuals to enter the workforce.

Our successes and services are featured in this annual report. We are excited to continue serving the people of Mississippi and expand on the progress that we made during the past year. We look forward to the opportunities ahead of us and the commitment to "Helping Mississippians Get Jobs."

Sincerely,

Robin Stewart

Interim Executive Director

MISSISSIPPI DEPARTMENT of EMPLOYMENT SECURITY

FY 2022 ANNUAL REPORT TABLE OF CONTENTS

From the Executive Director
Executive Summary
Local Workforce Development Areas and WIN Job Centers
FUNDING AND EXPENDITURES
Total Expenditures by Program
Source of Funding by Program.
EMPLOYMENT SERVICES
Performance Information
Workforce Services and Programs
Workforce Services and Programs Success Stories
Workforce Innovation and Opportunity Act (WIOA)
WIOA Hub
Mississippi Apprenticeship Program (MAP)
Rapid Response
Reemployment Assistance
UNEMPLOYMENT INSURANCE
Performance Information
Core Measures
Unemployment Insurance Performs Core Measures Acceptable Performance Guidelines
Unemployment Claims
Unemployment Insurance Activities
TECHNOLOGY SUPPORT & INNOVATION
Security Enhancements
TRAINING AND STRATEGIC PROJECTS
FY 2022 Activities
LABOR MARKET INFORMATION
Performance Information



EXECUTIVE SUMMARY

This fiscal year (FY) 2022 annual report highlights the Mississippi Department of Employment Security's strategies to help Mississippians find work, advance their careers, and provide employment assistance when needed. The commitment to our mission from our agency staff has helped us continue our mission of "Helping Mississippians Get Jobs."

The following is a summary of this commitment and what to expect in our report.

Our Office of Workforce Services and **Programs** worked with our partners and staff through our local WIN Job Centers to serve Mississippians with employment assistance. MDES provided 15,382 E-Verify services from July 1, 2021, through June 30, 2022. We received 238,598 job orders and 350,762 job openings as part of the Wagner-Peyser Employment Service Program.

The Governor's Job Fair Network returned to in-person job fairs. There were 31 Governor's Job Fair events during the fiscal year, and 603 employers and organizations were served. In addition to the Governor's Job Fair Network events, 750 job fairs were held at WIN Job Centers across the state.

The Workforce Innovation and Opportunity Act (WIOA) and core partners continued its use of the "WIOA Hub." The Hub ensures that Mississippians are connected to all services that they need to connect to a job. For program year 2021, 241,333 individuals were served by WIOA partners through the Hub. The most common service provided by MDES was

reaching out to participants by email, phone, or a mailed letter about a good job opportunity. MDES did this 576,640 times.

The Mississippi Apprenticeship

Program works with community college and industry partners across the state to strengthen the workforce and provide more opportunities. There were 3,953 total apprentices in Mississippi, a 31% increase over last year.

Rapid Response (RR) exists to help laid-off workers quickly transition to new employment. During FY 2022, the Rapid Response team provided services to 844 employees and 11 businesses that were affected by layoffs or closures.

The **Office of Reemployment**

Assistance Benefits Department is charged with determining the eligibility of nonmonetary investigations. During FY 2022, the office completed 57,759 timely investigations and 48,124 timely adjudications. MDES processed 75,814 claims for unemployment insurance during FY 2022.

The MDES Office of Technology Support and Innovation (OTSI) increased its Microsoft Secure Score from 27 to 67 over the past 12 months. OTSI implemented several services to help secure the network, including mandatory monthly security awareness training for MDES staff and contractors.

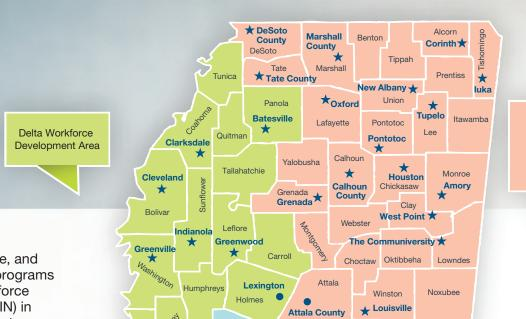
The Training and Strategic

Projects department continues to expand training opportunities to staff. There have been 18 courses created through a learning management system (LMS). This includes 135 lessons and over 500 activities.

We provided **labor market information** to our job seekers and employers to help them understand the current employment situation in the state. MDES received and addressed 22,945 requests for information.

MDES is proud of our FY 2022 year of services and looks forward to serving the state of Mississippi in the future.

LOCAL WORKFORCE DEVELOPMENT AREAS AND WIN JOB CENTERS





Combining federal, state, and community workforce programs and services, the Workforce Investment Network (WIN) in Mississippi creates a system that is both convenient and user-friendly. A comprehensive network of WIN Job Centers is located throughout the state.

The centers offer a variety of employment services to ensure all job seekers have the resources and tools needed to secure gainful employment. The services include job placement assistance, referral to training, priority of service for veterans, career counseling, and referrals to many other workforce partner programs. WIN Job Centers reach out to the business community to match employers with the skilled workers they need to compete in the global economy.

Leake Yazoo Neshoba Kemper Carthage Philadelphia **Madison County** Madison Lauderdale Forest * Newton Meridian Rankin Hinds Vicksburg Scott Pearl * Jackson Southcentral Mississippi Works Jasper Clarke Smith Claiborne Workforce Simpson Development Area Copiah Jefferson Covington Wayne Jones Lincoln Laurel Jeff. Davis **Brookhaven Natchez** Franklin Marion Greene Pike Amite Columbia Wilkinson McComb Hattiesburg Walthall George Pearl River Stone **Picayune** Jackson Harrison Hancock Gulfport **Pascagoula** Hancock County

WIN Job Center locations are subject to change. Some locations are part-time offices. A complete listing of offices and their hours can be found online at mdes.ms.gov

Mississippi

Partnership

Workforce

Development

Area

Twin Districts

Workforce

Development Area

★ Full-Time **WIN Job Centers**

Part-Time

WIN Job Centers

Amory

662-256-2618 and 662-256-5617 1619 Highland Drive P.O. Box 415 Amory, MS 38821-0415

Attala County

662-289-2535 254 Hwy 12 West Kosciusko, MS 39090

Batesville

662-360-1236 325 Lakewood Drive Batesville, MS 38606

Brookhaven

601-833-3511 545 Brookway Blvd. P.O. Box 790 Brookhaven, MS 39602-0790

Calhoun County

662-412-3170 237 S. Murphree Street Pittsboro, MS 38951

Carthage

601-267-9282 202 C.O. Brooks St. Carthage, MS 39051-4262

Choctaw, MS

601-663-7722 266 Industrial Road Choctaw, MS 39350

Clarksdale

662-624-9001 236 Sharkey Ave., 3rd floor Federal Building P.O. Box 640 Clarksdale, MS 38614-0640 Cleveland

662-843-2704 119 N. Commerce Ave. P.O. Box 1750 Cleveland, MS 38732-1750

Columbia

601-736-2628 1111 US Hwy 98 Columbia, MS 39429-3701

The Communiversity

662-243-1751 7003 South Frontage Road Columbus, MS 39701

Corinth

662-696-2336 2759 S. Harper Road Corinth, MS 38834-2050

DeSoto County

662-280-6218 NWCC DeSoto Campus WIN Job Center Room # 300-L 5197 W. E. Ross Parkway Southaven, MS 38671

Forest

601-469-2851 536 Deer Field Drive Forest, MS 39074-6005

Greenville

662-332-8101 Delta Plaza Shopping Center 800 Martin Luther King Blvd., Suite C54 P.O. Box 5279 Greenville, MS 38704-5279

Greenwood

662-459-4600 812 W. Park Ave. P.O. Box 554 Greenwood, MS 38935-0554 Grenada

662-226-2911 1229-A Sunset Drive Grenada, MS 38901

Gulfport

228-897-6900 10162 Southpark Drive P.O. Box 2849 Gulfport, MS 39505-2849

Hancock County

228-466-5425 856 Hwv 90 Suite D Bay St Louis, MS 39520

Hattiesburg

601-584-1202 1911 Arcadia Street Hattiesburg, MS 39401-5428

Houston

662-407-1219 210 S. Monroe St. Houston, MS 38851

Indianola

662-887-2502 226 N. Martin Luther King Drive P.O. Box 963 Indianola, MS 38751-0963

luka

662-423-9231 1107 Maria Lane luka, MS 38852-1120

Jackson

601-321-7931 5959 I-55 N. Frontage Road. Suite C Jackson, MS 39213

Laurel

601-399-4000 2139 Hwy 15 N, Suite D Laurel, MS 39440

Lexington

662-834-2426 303 Yazoo Street Lexington, MS 39095

Louisville

662-773-5051 790 N. Court Ave. Louisville, MS 39339-2059

Madison County

601-407-2457 167 Orchard Lane North, Madison, MS 39110

Marshall County Workforce Training Center

662-851-4190, 662-851-4191, & 662-851-4192 4700 Cayce Road Byhalia, MS 38611

McComb

601-684-4421 1400-A Harrison Avenue P.O. Box 1306 McComb, MS 39648

Meridian

601-553-9511 2000 Highway 19 N Meridian, MS 39307-4906

Natchez

601-442-0243 107 Colonel John Pitchford Parkway P.O. Box 810 Natchez, MS 39121-0810

New Albany

662-692-1502 301 North St. New Albany, MS 38652 Oxford

662-236-7201 1310 Belk Blvd. Oxford, MS 38655

Pascagoula

228-762-4713 1604 Denny Ave. P.O. Box 1058 Pascagoula, MS 39568-1058

Pearl

601-936-1903 3805 Highway 80 East Pearl, MS 39208-4295

Philadelphia

601-389-3431 1016 Saxon Airport Road Philadelphia, MS 39350

Picavune

601-798-3472 2005 Wildwood Road Picayune, MS 39466

Pontotoc

662-407-1226 316 Coffee Street Pontotoc, MS 38863

Tate County

662-562-3351 NW Community College 4975 Highway 51 N Senatobia, MS 38668

Tupelo

662-842-4371 and 662-407-1213 3200 Adams Farm Road. Suite 4 Belden, MS 38826

Vicksburg

601-619-2841 755 Hwy 27 S. Vicksburg, MS 39180

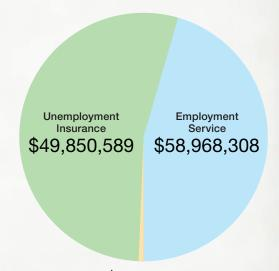
FUNDING AND EXPENDITURES

Total Expenditures by Program

Program	Personal Service	Travel	Contractual Service	Commodities	Capital Outlay other than equipment	Capital Outlay Equipment	Vehicles	Subsidies, Loans, and Grants	Total Expenditure
Employment Service	\$10,460,009	\$145,682	\$8,441,157	\$209,401	\$0	\$121,627	\$0	\$39,590,432	\$58,968,308
Labor Market Information	\$580,401	\$178	\$110,329	\$2,795	\$0	\$236	\$0	\$1,267	\$695,206
Unemployment Insurance	\$18,927,411	\$86,180	\$28,555,865	\$301,958	\$0	\$185,651	\$0	\$1,793,524	\$49,850,589
TOTAL	\$29,967,821	\$232,040	\$37,107,351	\$514,154	\$0	\$307,514	\$0	\$41,385,223	\$109,514,103

Source of Funding by Program

Program	Federal	State	Other	Total
Employment Service	\$54,009,110	\$1,400,000	\$3,559,198	\$58,968,308
Labor Market Information	\$695,206	\$0	\$0	\$695,206
Unemployment Insurance	\$38,156,795	\$0	\$11,693,794	\$49,850,589
TOTAL	\$92,861,111	\$1,400,000	\$15,252,992	\$109,514,103




\$695,206 **Labor Market Information**

EMPLOYMENT SERVICES

Performance Information

The following tables show attainment rates on each performance measure for the state as a whole. Each year, Mississippi negotiates attainment rates on each common performance measure with the U.S. Department of Labor. All of the data in Mississippi's WIOA performance reports is uniformly reported and validated in accordance with federal requirements.



MISSISSIPPI STATEWIDE PERFORMANCE

STATEWIDE REPORTED INFORMATION	DOL GOALS	ACTUAL LEVEL
Adult Employment Rate 2nd Quarter After Exit	82.0%	87.8%
Adult Employment Rate 4th Quarter After Exit	78.0%	86.3%
Adult Median Earnings 2nd Quarter After Exit	\$5,600	\$7,362
Adult Credential Attainment Rate 4th Quarter After Exit	55.0%	63.1%
Adult Measurable Skill Gain	51.0%	59.9%
Dislocated Worker Employment Rate 2nd Quarter After Exit	75.0%	74.8%
Dislocated Worker Employment Rate 4th Quarter After Exit	67.5%	75.1%
Dislocated Worker Median Earnings 2nd Quarter After Exit	\$5,400	\$6,315
Dislocated Worker Credential Attainment Rate 4th Quarter After Exit	53.0%	61.6%
Dislocated Worker Measurable Skill Gain	46.0%	58.1%
Youth Employment Rate 2nd Quarter After Exit	76.0%	82.9%
Youth Employment Rate 4th Quarter After Exit	73.0%	80.2%
Youth Credential Attainment Rate 4th Quarter After Exit	72.0%	82.8%
Youth Measurable Skill Gain	48.0%	76.6%
Youth Median Earnings 2nd Quarter After Exit	\$2,700	\$3,242
Wagner Peyser Employment Rate 2nd Quarter After Exit	66.0%	75.5%
Wagner Peyser Employment Rate 4th Quarter After Exit	66.0%	73.2%
Wagner Peyser Median Earnings 2nd Quarter After Exit	\$4,050	\$5,537

Workforce Services and Programs

238,598

JOB ORDERS RECEIVED

JOB OPENINGS RECEIVED

Wagner Peyser

The Wagner-Peyser Employment Service program focuses on providing a variety of services, including job search assistance, help getting a job referral and placement assistance for job seekers.

For the period of July 1, 2021, through June 30, 2022, MDES received 238.598 job orders with a total of 350.762 openings.



SESSIONS COMPLETED

Reemployment Services and Eligibility Assessment (RESEA)

The Reemployment Services and Eligibility Assessment (RESEA) initiative in Mississippi is to provide intensive career services to reconnect Unemployment Insurance beneficiaries with work as quickly as possible. RESEA participants receive up to three one-on-one assessments and career counseling sessions.

Each session assists the participant by providing labor market information, job matching, skills gap analysis, and soft skills training. RESEA participants are also contacted by staff and given encouragement, practical job search tips, targeted work search assistance, and job referrals.



Virtual RESEA appointments were implemented on June 13, 2022, to aid underserved areas of the state. MDES completed **6,999** counseling sessions from July 1, 2021, through June 30, 2022.

E-VERIFY SERVICES TO EMPLOYERS

E-Verify

The Mississippi Legislature, in the 2008 Legislative session, passed the Mississippi Employment Protection Act. This act requires employers to participate in the Department of Homeland Security E-Verify program. Part of the legislation

provides a mechanism to make the verification process easier for employers by using the services offered by the Mississippi Department of Employment Security (MDES). A total of 15,382 E-Verify services were provided to employers from July 1, 2021, through June 30, 2022.



FOREIGN LABOR HOUSING INSPECTIONS CONDUCTED

Agricultural Worker Programs

Mississippi Department of Employment Security manages the Migrant Seasonal Farm Worker (MSFW) and H-2A Temporary Agricultural Labor Certification Program. MDES supports the H-2A program by referring U.S. farm workers to farmers when they advertise farm worker jobs in the state. The MSFW program provides outreach and basic labor exchange services to those who are identified as migrant or seasonal farm workers. The H-2A program helps employers recruit temporary visa workers when qualified U.S. workers are not available.

H-2A regulations state that participating employers are required to test a water well attached to provided H-2A housing and to provide to MDES the test results before certifying eligibility. MDES successfully certified 48 employer's housing locations with wells.

The H-2A continues to see exponential growth. Forty-eight new employers were registered from July 2021 through June of 2022.

Job Fair Events

Mississippi Department of Employment Security (MDES) operates the Governor's Job Fair Network. The Governor's Job Fair Network is a series of community sponsored, one day events which bring together a diverse group of employers that are actively looking for employees. MDES works in partnership with other agencies and organizations to host each event. There were 31 Governor's Job Fair events from July 1, 2021, through June 30, 2022; and 603 employers/organizations were served.

JOB FAIR EVENTS

In addition to the Governor's Job Fair Network events, 750 job fairs were held at the WIN Job Centers statewide for individual employers during the same time frame.

In the fall of 2021, the Mississippi Department of Employment Security began requiring that claimants currently receiving Reemployment Assistance benefits, which reside within a commutable distance of a Governor's Job Fair Network event, attend as part of their work search requirement. This initiative has been successful in ensuring claimants are utilizing every resource to return to the workforce.

STATE TOTAL FOR FY 2022

Fidelity Bonding Program

The Fidelity Bonding Program serves as an incentive to employers to hire applicants involved in the criminal justice system, including ex-offenders recovering from opioid and other drug addictions. The program informs employers about the knowledge, skills, and abilities of this population and assists in advancing strategies to address the barriers to reemployment.

The Fidelity Bonding Program issued 7 bonds to 3 employers that hired 3 people in the state totaling \$35,000 from July 1, 2021, through June 30, 2022.



WOTC APPLICATIONS CERTIFIED

TAX CREDITS TO EMPLOYERS

Work Opportunity Tax Credit (WOTC)

The Work Opportunity Tax Credit (WOTC) is a federal tax credit to employers for hiring individuals from certain targeted groups who have consistently faced significant barriers to employment. For the period of July 1, 2020, through June 30, 2021, 40,002 WOTC applications were certified with potential tax credits to employer's totaling \$99,226,800.00.

VETERANS SERVED UNDER THE JVSG

CAREER SERVICES

Services to Veterans

The Jobs for Veterans State Grant (JVSG) Program is fully integrated as an essential part of the WIN Job Center network. Between July 1, 2021, and June 3, 2022, there were 224 veterans served under the JVSG program. Of these, 98.2% of veterans served were given individualized career services. Veterans in case management face a variety of employment barriers, including homelessness, low-income, disability, and justice-involvement. Numerous justice-involved veterans in case management participate in Mississippi Veterans Treatment Courts across the state. The Annual Veterans Workforce Coalition event was conducted in Jackson at the Mississippi Trade Mart, connecting JVSG staff with employers, Veteran resource organizations, and Veteran-friendly employers from across the state. Work for Warriors Mississippi worked in conjunction with JVSG staff to coordinate 10 in-person and virtual hiring events.

Workforce Services and Programs Success Stories

Lauren Hatcher visited the **Brookhaven WIN Job Center** in September 2021.

She was unemployed due to a recent relocation and requested assistance with finding employment in the area.

Ms. Hatcher came in with a plan to find a career position in the accounting field. The challenge was that she had the educational background but minimal work experience in a field that typically required extensive, relatable work history for career positions.

Staff with the Brookhaven WIN Job Center assisted Lauren in creating her MS Works profile, and she was enrolled in Workforce Innovation and Opportunity Act (WIOA) Career Services with an Individual Employment Plan (IEP) focusing on reaching her goal of obtaining a career accounting position. Reaching this goal would eliminate her economic disadvantage barriers. Staff showed Lauren how to search for jobs on the Mississippi Department of Employment Security (MDES) website through self-service and assured her that staff would look for jobs on her behalf as well.

Around this time. SDT Solutions reached out to the Brookhaven WIN Job Center to inform the manager that the company needed a Staff Accountant and wanted

to add the position under their WIOA On-the-Job (OJT) agreement. SDT Solutions posted the

opening for a Staff Accountant with the Brookhaven WIN Job Center and a conversation was held between the employer and job center manager regarding Lauren Hatcher. SDT Solutions agreed to review Lauren's application and instructed the manager to have Lauren apply. After reviewing Lauren's application, SDT Solutions felt she was a good candidate to be placed in training and called her in for an interview.

Lauren Hatcher was hired by SDT Solutions for the Staff Accountant position, which allowed her to reach her goal of obtaining a career accounting position while also allowing her to overcome her barriers to employment. Her starting salary was \$62,000. Lauren completed the WIOA On-the-Job Training program and was retained by SDT Solutions. She is still employed with the company as their Staff Accountant.

Specialist Miguel A Melendez Ramos was new to MDES employment services.

He immediately needed employment and was willing to take on any role.

Mr. Ramos came into the Pascagoula WIN Job Center on June 14, 2022. After meeting intake staff and filling out the military attestation form, he was then directed to the WIN Job Center's Disabled Veterans Outreach Program Specialist (DVOP), Christopher Kaster. They immediately commenced an assessment of his capabilities and developed an aggressive individual employment plan (IEP) to meet or exceed his goals for employment. Mr. Ramos had a lot of transferrable skills that extended from his military career and past employment.

While working with his DVOP specialist, he received information about the local job market, assistance in rebuilding his resume and completing applications to be forwarded to potential employers. He was encouraged to do intensive job searches and apply for positions to maximize his potential employment opportunities.

The DVOP specialist referred him to a position with Ingalls Shipbuilding.

They used several search engines outside MDES to make sure he was aware of employers that may not have taken advantage of our services. Mr. Ramos perseverance, enthusiasm, and drive were vital. He followed the plan developed with his DVOP specialist to the letter and applied for many positions from his job searches. Within a few

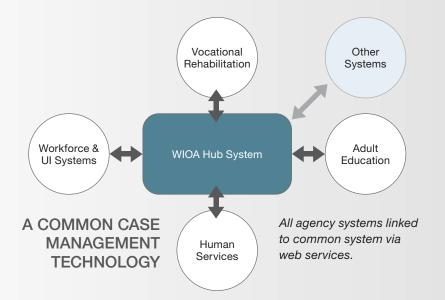
days, he was hired as an electrician at Ingalls at a starting salary of \$24 per hour. Mr. Ramos came in to see the DVOP specialist as soon as he was notified of his hire. He was happy with the services that MDES provided and still wants to keep following his IEP to advance his career in the future.



Workforce Innovation and Opportunity Act (WIOA)

WIOA Hub

Mississippi designed and developed a data system called the WIOA Hub to assist individuals across the WIOA partner agencies. A key goal of WIOA is to ensure that a Mississippian is connected to all services they need to connect to a job. Services from Mississippi's WIOA partners help remove barriers to work such as childcare needs, lack of transportation, lack of a high-school diploma, help searching for a job, or help to overcome a disability. The Hub allows agencies to work together to ensure that customers get connected to the mixture of services they need to succeed. A key activity of WIOA implementation in Mississippi was creating a comprehensive dictionary of all the services provided by WIOA partners.

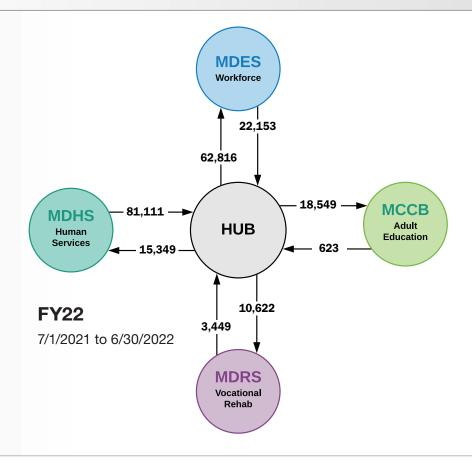


Services Provided

For fiscal year 2022 (7/1/2021 to 6/30/2022), 241,333 individuals served by WIOA partners through the interagency WIOA Hub received over 850,188 services, encompassing 288 distinct kinds of services. These services include transportation services, job placement assistance, career planning and counseling, on-thejob training, work experiences, household cash assistance, and the purchase of assistive technologies for those individuals with disabilities. The most common service provided by MDES was reaching out to WIOA participants by email, phone, or a mailed letter with information about a good job opportunity—in fact, MDES did this **576,640** times!

Referrals

The Hub plays a key role in allowing agencies to refer customers electronically, with the goal that no one falls through procedural cracks. The Hub is like a post office and every participating WIOA partner agency can use their own systems (mailboxes) to send and receive referrals to each other.



Mississippi Apprenticeship Program (MAP)



The Mississippi Apprenticeship Program (MAP) works with community college and industry partners across the state to strengthen the workforce and provide more opportunities for Mississippians to participate in apprenticeship programs. These programs represent a variety of fields such as manufacturing, transportation and logistics, energy and utilities, banking and finance, and more, that enable our state's residents to earn a living wage while learning a new skill that could lead to a meaningful career.

As a part of these efforts, MAP works to ensure people of diverse backgrounds learn about and take advantage of these programs across the state. We want to attract more businesses, industry, and community college partners to apprenticeship so that, regardless of their backgrounds, Mississippians have a chance to earn a family-sustaining wage. At the same time, they learn a new trade or profession.



Rapid Response

Rapid Response is a primary gateway to the workforce system for both dislocated workers and employers and is a component of a demand-driven system.



The Central purpose of Rapid Response is to help laid-off workers guickly transition to new employment. Rapid Response acts as both a provider of direct reemployment services and as a facilitator of additional services and resources.

Rapid Response on-site meetings will introduce many programs and their representatives partners such as MDES, local community colleges, and the local workforce development area, who often have access to additional resources and can provide customized services.

Rapid Response is pro-active, business-focused, and flexibly designed to accommodate any work schedules and assist company leadership and affected workers. The team provides information about retraining, job opportunities, filing for unemployment insurance benefits, and other local, state, and federal services.

Since COVID-19 restrictions have lifted, we have reverted to on-site visits at the employers' request because employees prefer the face-to-face exchange of information.

During FY22, the RR team provided services to AND **EMPLOYEES** BUSINESSES that were affected by layoffs or closures.



Culpepper & Associates Security Services, Inc. expressed gratitude toward the Rapid Response Team for conducting an on-site Rapid Response event. Company representative Angela Fuller said it was very much appreciated by the employees and most of their questions were addressed during the event.

Reemployment Assistance


Benefits Department

The Benefits Department is charged with determining eligibility of nonmonetary investigations, where the main objectives are making timely and quality decisions in according with Department of Labor guidelines.

For the period of July 1, 2021, through June 30, 2022, the Benefits Department completed **57,759** timely investigations and **48,124** timely adjudications.

The Benefits Department is also responsible for processing Federal, Military, and Combined Wage Claims; as well as processing statement of charges for employers and conducting work search audits.

The workload in the Benefits Department has remained steady. Overall, we continue our increase efforts with training and system enhancements to advance and improve our processes.



Self-Employment Assistance Program (SEAP)

Mississippi has reestablished the SEAP, which is also housed within the Benefits Department. This is a voluntary program designed for unemployment individuals who are interested in starting their own business. Eligible claimants who meet certain criteria, and are likely to exhaust regular UI benefits before returning to work, may qualify for this program.

With SEAP, work-search requirements for weekly certification are waived while working on self-employment activities. When eligible participants earn money from their business, those earnings are not deducted from their weekly benefit payment. MDES will work through partnerships with external resources such as governmental organizations and businesses in order to provide additional resources. Those resources include, entrepreneurial training, business counseling, and technical support for approved claimants.

The goal is to offer unemployed individuals the opportunity to focus on the development of a business venture that may lead to a new business in the state, which hopefully may create the need for hiring other Mississippians.





Detect Benefit Overpayments (Inadequate Work Search)

Inadequate work search issues have historically resulted in a significant number of benefit overpayments. Our ongoing efforts to minimize these improper payments resulted in a fundamental redesign of the work search audit process. Historically, MDES would schedule the work search after the payment has been processed. Audits resulting in an inadequate work search disqualification would result in an overpayment. Our new process schedules the work search audit prior to the payment being issued. If the audit is deemed unsatisfactory, the week is denied prior to payment, thereby eliminating the need for an overpayment.

UI Program Integrity

MDES utilizes specific strategies such as National Association of State Workforce Agencies (NASWA) fraud alerts, internal fraud reports and new hire functionality to prevent and reduce improper payments. Overpayment collection activities include tax offsets, garnishments, voluntary repayments, collection warrants, and payment offsets. MDES also works closely with various financial institutions to recover unemployment funds.

Identity verification has been a major focus of MDES, resulting in various processes including ID.me verification of all UI claimants, incarceration cross match, Department of Motor Vehicle cross match, Social Security Administration cross match and the implementation of RestartMS functionality. ReStartMS was designed to provide employers with information on employees filing for unemployment insurance benefits. Utilizing this system aids in the prevention of improper unemployment payments and assists in reemployment efforts.

MDES uses the Integrity Data Hub as a tool to detect identity theft or fraudulent claims in multiple states. MDES also participates in monthly meetings with NASWA and other states, discussing and increasing knowledge about prevention, detection and recovery of improper payments, and fraudulent claim activities.



Employer Tax Rates

MDES continues to work with the legislature and the Governor's office to ensure that employers do not bear an undue burden related to the COVID-19 pandemic. One legislative action ensured that all charges made to a rated employer's account between March 8, 2020, and December 31, 2020, would not impact an employer's individual experience rate for years 2021, 2022, 2023, and 2024. During 2022, employer rates were again positively impacted through legislative action to protect employers from COVID-19 pandemic impacts.

This action led the general experience rate for the 2022 rate year to be zero.

UNEMPLOYMENT INSURANCE

Performance Information

Core Measures

UI Core Measures	DOL Acceptable Level of Performance	MDES Performance Qtr ending 9/2021	MDES Performance Qtr ending 12/2021	MDES Performance Qtr ending 3/2022	MDES Performance Qtr ending 6/2022
First Payment Promptness	87%	64.9%	65.1%	77.3%	87.2%
Nonmonetary Determinations Time Lapse	80%	75.5%	91%	79%	93.1%
Nonmonetary Separation Quality	75%	70.8%	85.7%	76.6%	83%
Nonmonetary Nonseparation Quality	75%	84.3%	86.3%	94%	87.5%
New Employer Status Determination Time Lapse	70%	83.9%	84.9%	81.3%	87.4%
Lower Authority Appeals Quality	80%	80%	87.2%	100%	80%
Average Age of Pending Lower Authority Appeals, in days	<30	138.6	76.3	24	19.7
Average Age of Pending Higher Authority Appeals, in days	<40	6.7	5.5	8.3	5.5

Unemployment Insurance Performs Core Measures Acceptable Performance Guidelines

BENEFITS MEASURES Acceptable Levels of Performance

First Payment Promptness: % of all 1st payments made within 14/21 days after the week ending date of the first compensable week in the benefit year (excludes Workshare, episodic claims such as DUA, and retroactive payments for a compensable waiting period.)	>87%
Nonmonetary Determination Time Lapse: % of Nonmonetary Determinations (Separations and Nonseparations) made within 21 days of the date of detection of any nonmonetary issue that had the potential to affect the claimant's benefit rights.	>80%
Nonmonetary Determination Quality - Nonseparations: % of Nonseparation Determinations with Quality Scores equal to or greater than 95 points, based on the evaluation results of quarterly samples selected from the universe of nonseparation determinations.	>75%
Nonmonetary Determination Quality - Separations: % of Separation Determinations with Quality Scores equal to or greater than 95 points, based on the evaluation results of quarterly samples selected from the universe of separation determinations.	>75%

OVERPAYMENT MEASURE	Acceptable Levels of Performance
---------------------	----------------------------------

Detection of Overpayments:

% of detectable, recoverable overpayments estimated by the Benefit Accuracy Measurement survey that were established for recovery.

≥50% and <95% of detectable/ recoverable overpayments are established for recovery

APPEALS MEASURES Acceptable Levels of Performance

Average Age of Pending Lower Authority Appeals:	
The sum of the ages, in days from filing, of all pending Lower Authority Appeals divided by the number of Lower Authority Appeals.	<30 Days
Average Age of Pending Higher Authority Appeals:	
The sum of the ages, in days from filing, of all pending Higher Authority Appeals divided by the number of Higher Authority Appeals.	<40 Days
Lower Authority Appeals Quality:	
% of Lower Authority Appeals with Quality Scores equal to or greater than 85% of potential points, based on the evaluation results of quarterly samples selected from the universe of lower authority benefit appeal hearings.	>80%

TAX MEASURES Acceptable Levels of Performance

New Employer Status Determinations Time Lapse: % of New Employer Status Determinations made within 90 days of the last day in the quarter in which the business became liable.	>70%
Tax Quality:	No more than three tax functions failing TPS in any year
Tax Performance System (TPS) assessment of the accuracy and completeness of the tax program determined by scoring, on a pass/fail basis, samples of the 13 tax functions.	No single tax function failing for three consecutive years

REEMPLOYMENT MEASURE

Acceptable Levels of Performance

% of UI claimants who are reemployed within the quarter following the quarter in which they received their first UI payment.

Discontinued in FY 2020

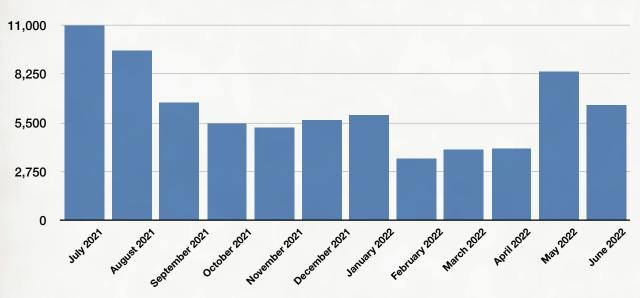
SECRETARY STANDARDS IN REGULATION

Performance Criteria

First Payment Promptness: % of Intrastate UI 1st Payments (full weeks only) made within 14/21 days after the week ending date of the first compensable week in the benefit year.	>87%
First Payment Promptness:	
% of Intrastate UI 1st Payments (full weeks only) made within 35 days after the week ending date of the first compensable week in the benefit year.	>93%
First Payment Promptness:	
% of Interstate UI 1st Payments (full weeks only) made within 14/21 days after the week ending date of the first compensable week in the benefit year.	>70%
First Payment Promptness:	
% of Interstate UI 1st Payments (full weeks only) made within 35 days after the week ending date of the first compensable week in the benefit year.	>78%
Lower Authority Appeals:	. 000/
% of Lower Authority Appeals decided within 30 days of filing.	>60%
% of Lower Authority Appeals decided within 45 days of filing.	>80%

Unemployment Claims

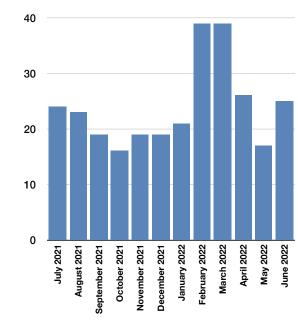
Regular UI Claims Filed



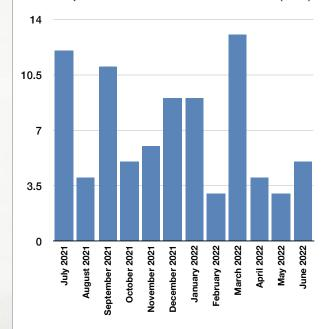
Month	Unemployment Compensation for Federal Employees (UCFE)	Unemployment Compensation for Ex-service members (UCX)	Regular UI Claims Filed
July 21	24	12	10,980
August 21	23	4	9,575
September 21	19	11	6,627
October 21	16	5	5,469
November 21	19	6	5,200
December 21	19	9	5,640
January 22	21	9	5,938
February 22	39	3	3,462
March 22	39	13	4,005
April 22	26	4	4,051
May 22	17	3	8,346
June 22	25	5	6,521
Total	287	84	75,814

Source ETA, 5159 - Claims and Payment Activities, Section A: Claims Activities

UI Compensation for Federal Employees (UCFE)



UI Compensation for Ex-servicemembers (UCX)



Unemployment Insurance Activities

EMPLOYERS PAYING UI TAX	62,516			
A. UI Tax Collected	\$63,823,557.15			
B. Trust Fund Balance at June 30	\$635,094,291.11			
C. Transfer to WET Fund	\$26,351,037.03			
\$700,000,000				
\$525,000,000 \$350,000,000				
\$175,000,000				
\$0A	В	С		

REGULAR UI CLAIMS FILED						75,814			
Unemployment Insurance (UI)				\$67,043,952.65					
Federal (FE)					\$1,028,739.53				
Military (X)					\$154,247.82				
Pandemic Unemployment Assistance (PUA)					\$15,404,505.00				
Pandemic Emergency Unemployment Compensation (PEUC)				\$19,038,150.00					
Federal Pandemic Unemployment Compensation (FPUC)					\$88,926,196.96				
Disaster Unemployment Assistance (DUA)						\$35,963.00			
\$90,000,000 \$67,500,000									
\$45,000,000									
\$22,500,000									
\$0	5	Ħ	×	PUA	PEUC	FPUC	DUA	-	



Here is a brief outline of some of the changes that the MDES Office of Technology Support and Innovation (OTSI) has implemented to facilitate the dramatic increase in our Microsoft Secure Score.

TECHNOLOGY SUPPORT & INNOVATION Security Enhancements

MDES has nearly 500 employees working at over 40 locations throughout the state. The process of managing IT services for the agency is complex, especially when it comes to security.

Microsoft Secure Score is a measurement of an organization's security posture, with a higher number indicating that an organization has taken more improvement actions and protected from outside threats.

When we took an inventory of our security protocols, our Microsoft Secure Score was 27, indicating that the MDES network was highly vulnerable. Throughout the last 12 months, we have taken several actions to improve our security protocols, resulting in a Microsoft Secure Score of 67. We are continuing to implement strategies that will increase our score to 80+, which would put us amongst the most secure organizations in the world.

We are always looking at ways to provide outstanding customer service without adding additional risk to the agency. OTSI must continue to evaluate the risk of having everything at the touch of button versus the risk of being able to provide this information from any device. We are continuing to look at additional actions that can improve the overall security of our system. We may need to purchase additional licenses for new products to help implement these protocols.



Added Report Phishing button to Outlook365 to make it easier for users to report suspicious emails to the OTSI helpdesk.



Enabled Multifactor **Authentication** for Microsoft Applications.



Enabled BitLocker on laptops.



Installed Replication Hosts in remote offices with limited bandwidth to facilitate Microsoft Updates through Kace improving patch / update compliance.



Pushed out Password **Management application** to all end users and enforced GPO to disallow storing of passwords in browsers.



Created mandatory monthly end user security awareness training in agency's Learning Management System which maintains a training record for each MDES employee and contractor.



Increased password complexity requirement in domain policy.

DURING 2022, THE TRAINING DEPARTMENT:



Documented and **updated** a multitude of training **processes** for the Office of Reemployment Assistance (ORA) in our Learning Management System (LMS);



Launched monthly security awareness training:



Began a three-year partnership with the Mississippi Department of Mental Health (MDMH) to provide mental health training and certification to our staff:



Graduated a class of new leaders in June; and



Delivered monthly Lunch and Learn sessions.

TRAINING AND STRATEGIC PROJECTS

FY 2022 Activities

The Mississippi Department of Employment **Security (MDES) Training and Strategic Projects Department continued to expand its training** opportunities to staff in 2022.



The MDES training staff worked closely with subject matter experts from ORA to document processes and procedures within the following departments: the Contact Center, Benefits, and Benefit Payment Control/Integrity. These departments worked to document processes in the MDES LMS. We have created 18 courses for ORA, which includes 135 lessons and over 500 activities.

The training staff also worked with the OTSI department to launch security awareness training for all staff who access our online systems. These lessons help MDES stay in compliance with the IRS and SSA regulations.

MDES signed a three-year Memorandum of Understanding with the MDMH to train and certify up to 240 MDES employees in Mental Health First Aid through the National Council for Mental Wellbeing. By the end of 2022, we will have trained and certified 87 supervisors, managers, directors, and leaders as Mental Health First Aiders.

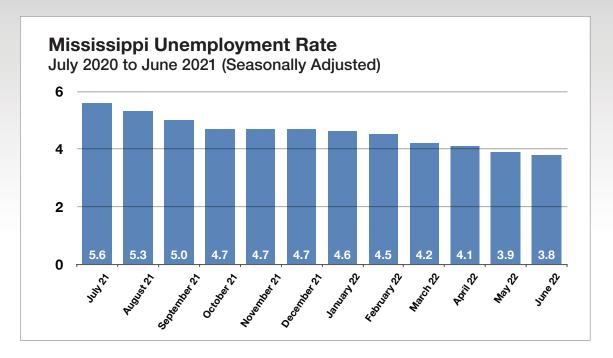
Our combined Leadership Development program graduated 41 participants in June 2022. Eight teams were created among the participants to develop project presentations for the Executive Team.

The monthly Lunch & Learn series continues to be one of our most popular offerings. Topics have been as diverse as Interviewing 101, Stress Management, and understanding the new PolyCom phone, and explaining the MHFA to other MDES front-line employees who may be interested in becoming MHFA trained and certified.

During the next year we plan to continue our Lunch and Learn series, working with ORA continuing to document their processes into our LMS, update and re-launch our New Manager training, expand our ad hoc offerings, continue our MDMH training, and any other training needs necessary. The Training and Strategic Projects Department looks forward to continuing to exceed the learning needs of MDES.

LABOR MARKET INFORMATION

Performance Information



Labor Market Information (LMI) at Mississippi Department of Employment Security (MDES) is the department that reports information on the number of people employed or unemployed, unemployment rates, average wages, population, income, occupational projections, and other economic variables for Mississippi. The LMI Department, through federal grants with the Bureau of Labor Statistics and the Employment and Training Administration, operates statistical programs to capture and report economic information.

INFORMATION REQUESTS

Descriptions of statistical programs operated by the LMI Department and the monthly state and local area employment and unemployment data can be found online at www.mdes.ms.gov/lmi

The purpose of LMI and its publications is to aid our customers in identifying the workforce information available and to direct them to the data source that most appropriately meets their needs. A list of LMI Publications follows:




Current Employment Statistics provides monthly estimates of employment, hours, and earnings by industry for the state. Estimates were published each month in "State & Metro Trends."

Estimates disseminated each year 48

AVAILABLE ONLINE AT

https://www.mdes.ms.gov/information-center/labor-marketinformation/labor-market-publications/state-and-metro-




Local Area Unemployment Statistics provides monthly estimates of civilian labor force, employed people, unemployed people, and unemployment rates for the state, counties, metropolitan statistical areas, and select cities.

Documents generated per year.....4,273

AVAILABLE ONLINE AT

https://www.mdes.ms.gov/information-center/labor-marketinformation/labor-market-publications/labor-market-data/




Occupational Employment and Wage Statistics provides occupational employment and wage estimates for wage and salary workers annually for the state and metropolitan statistical areas. The annual estimates were published in "Occupational Employment and Wage Estimates."

Employers surveyed per year......4,129

AVAILABLE ONLINE AT

https://www.mdes.ms.gov/information-center/labor-marketinformation/occupational-employment-and-wages/




Quarterly Census of Employment and Wages provides data of employment and wages by industry for the state and counties. The Enhanced Quarterly Unemployment Insurance file was submitted each quarter before the deadline. Estimates of annual average employment and annual average wages by industry for the state and counties were published in "Covered Employment and Wages."

Average units edited each quarter......76,322

AVAILABLE ONLINE AT

https://www.mdes.ms.gov/information-center/labor-marketinformation/labor-market-publications/covered-employmentand-wages/



Census of Fatal Occupational Injuries provides a count of all fatal work injuries for the state.

work injuries in 2021 and represent the occupational group with the highest number of fatalities. This is

 Transportation incidents remained the most frequent type of fatal event in 2021 with 1,982 fatal injuries, an increase of 11.5 percent from 2020. This major category accounted for 38.2 percent of all work


Data was gathered to identify, verify, and describe fatal work injuries in the state. Counts of fatal work injuries were produced by gender, age, race, occupation, and industry.

AVAILABLE ONLINE AT

an increase of 18.8 percent from 2020.

related fatalities for 2021.

https://www.bls.gov/iif/state-data/fatal-occupational-injuriesin-mississippi-2021.htm



The **Annual Economic Analysis report** was published in "Reflections."

The report provided data for the state, counties, metropolitan statistical areas, and workforce development areas on population, labor force, employment by industry, per capita income, and sales tax revenues. An Index of Economic Stability was generated by area.

AVAILABLE ONLINE AT

https://www.mdes.ms.gov/information-center/labor-marketinformation/labor-market-publications/reflections/



Industry and Occupational Projections forecast employment by industry or occupation. Shortterm projections for the period 2021 to 2023 were produced for the state. Long-term industry and occupational projections for the period 2020 to 2030 were created for the state.

GET INDUSTRY PROJECTIONS ONLINE:

https://www.mdes.ms.gov/information-center/labor-marketinformation/labor-market-publications/industry-projections/

GET OCCUPATIONAL PROJECTIONS ONLINE:

https://www.mdes.ms.gov/information-center/labor-marketinformation/labor-market-publications/occupationalprojections/



MISSISSIPPI DEPARTMENT of EMPLOYMENT SECURITY

Helping Mississippians Get Jobs 601-493-9427 | mdes.ms.gov

An equal opportunity employer and program, MDES has auxiliary aids and services available upon request to those with disabilities.

Those needing TTY assistance may call 800-582-2233.

Funded by the U.S. Department of Labor through the Mississippi Department of Employment Security.